Schluter®-DITRA-HEAT

Electric floor warming system with integrated uncoupling technology







Schluter®-DITRA-HEAT

Warmth, beauty, and resilience underfoot

DITRA-HEAT is the first electric floor warming system with integrated uncoupling technology to ensure that floors are both comfortable, and resistant to cracked tiles and grout.

- Heating and uncoupling in a single layer
- No self-levelers required to encapsulate heating cables for ceramic, porcelain, and stone tiles (no need to wait for curing)
- Place the heating cables exactly where they are needed, without clips or fasteners
- Combines the flexibility of loose cable with the ease of installation of a mat system
- Minimizes assembly thickness for easy transitions to lower surface coverings

Alternative Floor Coverings

DITRA-HEAT is also suitable for applications with alternate floor coverings such as engineered wood, luxury vinyl, wood and stone plastic composite, and laminate flooring. Please refer to "Alternative Floor Coverings" in the DITRA-HEAT Installation Handbook at www.schluter.com.



Go to the DITRA-HEAT product page

Components

DITRA-HEAT Membranes

All DITRA-HEAT and DITRA-HEAT-DUO membranes are available in both mat and roll formats, secure heating cables, and serve as a universal substrate for tile coverings. DITRA-HEAT-DUO also provides additional sound control and thermal break.

Two Installation Options to Choose From:

Thin-set Version






DITRA-HEAT

DITRA-HEAT-DUO

NEW! Peel & Stick Version





DITRA-HEAT-PS

DITRA-HEAT-DUO-PS



Heating Cable



The twisted pair heating cable is available to support 120V, 208V, and 240V power source applications. The cables can be installed without returning to the thermostat and produce virtually no electromagnetic fields.

Digital Thermostats










The digital thermostat controls the floor temperature and is offered in touchscreen, programmable with or without WiFi capability, and non-programmable formats. A power module can be used in large floor applications where the heating load exceeds 15 amps.



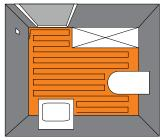
Please refer to the Schluter DITRA-HEAT Installation Handbook for complete installation details and warranty criteria.



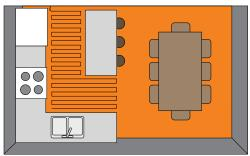


Customizable Heating Zones and Power Output

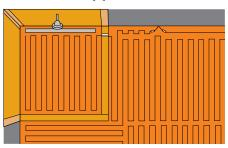
Heat your whole floor...



Or heat a specific area...



With DITRA-HEAT, it's your tile floor, warmed the way you want it.



Cables can be spaced at 3 studs or at a continuously alternating 3 stud - 2 stud sequence, depending on the desired power output. Refer to the DITRA-HEAT Installation Handbook for complete details.



Easy to Install

Thin-set Version



1 Apply DITRA-HEAT or DITRA-HEAT-DUO to the floor, fleece side down. Solidly embed the matting into the mortar.

Peel & Stick Version



Simply peel and stick the DITRA-HEAT-PS or DITRA-HEAT-DUO-PS membrane to install.



2 Embed the heating cables between studs, at spacing of 3 studs or at a continuously alternating 3 stud - 2 stud sequence, depending on your application. For details, see the DITRA-HEAT Installation Handbook in the Floor Warming section on www.schluter.com.



Using Schluter SET*, ALL-SET*, FAST-SET*, or unmodified thin-set mortar, tile can be installed over DITRA-HEAT and DITRA-HEAT-DUO immediately; no need for self-levelers.



Membrane + Cables = **System Warranty!**

DITRA-HEAT is a complete system involving components that are designed to work together.

DITRA-HEAT-E-HK cables must be used in conjunction with the DITRA-HEAT membrane to benefit from the full system warranty.

schluter.com/warranty



Visit **Schluter.com** for everything you need to know about DITRA-HEAT, including:







Videos

Estimator

Downloads

Schluter Systems L.P.

194 Pleasant Ridge Road, Plattsburgh, NY 12901-5841 Tel.: 800-472-4588 • Fax: 800-477-9783

Schluter Systems (Canada) Inc.

21100 chemin Ste-Marie, Ste-Anne-de-Bellevue, QC H9X 3Y8
Tel.: 800-667-8746 • Fax: 877-667-2410